COMMUNITY ECOLOGY - ORIGINAL PAPER

A trait-based approach to species' roles in stream ecosystems: climate change, community structure, and material cycling

Daniel E. Spooner · Caryn C. Vaughn

Received: 5 February 2008 / Accepted: 4 August 2008 / Published online: 16 September 2008 © Springer-Verlag 2008

Abstract The sustained decline in habitat quality and community integrity highlights the importance of understanding how communities and environmental variation interactively contribute to ecosystem services. We performed a laboratory experiment manipulating effects of acclimation temperature (5, 15, 25, and 35°C) on resource acquisition, assimilation and subsequent ecosystem services provided by eight freshwater mussel species. Our results suggest that although freshwater mussels are broadly categorized as filter feeders, there are distinct nested functional guilds (thermally tolerant and sensitive) associated with their thermal performance. At 35°C, thermally tolerant species have increased resource assimilation and higher rates of contributed ecosystem services (nutrient excretion, benthic-pelagic coupling). Conversely, thermally sensitive species have decreased assimilation rates and display an array of functional responses including increased/decreased benthic-pelagic coupling and nutrient excretion. Although thermally sensitive species may be in poorer physiological condition at warmer temperatures,

standing the contribution of physiological stress to the integrity and functioning of ecosystems. **Keywords** Unionidae · Ecosystem service · Community · Nutrient excretion · Biodiversity

their physiological responses can have positive effects on

ecosystem services. We extrapolated these results to real

mussel beds varying in species composition to address how

shifts in community composition coupled with climate

change may shift their contributed ecological services.

Comparative field data indicate that two co-existing,

abundant species with opposing thermal performance

(Actinonaias ligamentina, Amblema plicata) differentially

dominate community biomass. Additionally, communities

varying in the relative proportion of these species differ-

coupling) and quality (N:P excretion) of ecosystem ser-

vices. As species are increasingly threatened by climate

change, greater emphasis should be placed on under-

influence the magnitude (benthic-pelagic

Communicated by Craig Osenberg.

Electronic supplementary material The online version of this article (doi:10.1007/s00442-008-1132-9) contains supplementary material, which is available to authorized users.

D. E. Spooner · C. C. Vaughn Oklahoma Biological Survey and Department of Zoology, University of Oklahoma, 111 E. Chesapeake Street, Norman, OK, USA

D. E. Spooner (

Department of Biology, Trent University, 1600 West Bank Drive, Peterborough, ON, Canada K9J 7B8 e-mail: dspooner45@gmail.com

Introduction


The sustained decline in habitat quality and community integrity highlights the importance of understanding the interactive contribution of communities and environmental variation to ecosystem services (Bond and Chase 2002; Cardinale et al. 2005). Most studies addressing this issue identify parameters that promote or limit patterns of species distributions and diversity, including biogeography, physiological tolerances, and resource requirements (Petchey et al. 2002), such that species in a community exist as a net result of overcoming various stressors to acquire, assimilate, and convert resources into biomass and offspring (Tilman 1986). Recently, studies have examined



the functional significance of community structure by asking how species interactions influence services such as productivity, invasibility and stability (Naeem et al. 1994; Wardle and Peltzer 2003). These studies assume that competitive and facilitative interactions occur between species, and that their functional traits enhance or inhibit ecosystem services (Loreau and Hector 2001).

Performance-based species traits vary along ecological gradients (Cottenie 2005), thus the degree to which species' traits match the environment should dictate both where species can live and how they contribute services to the ecosystem (Ackerly 2003). Positive species richness effects on productivity have been perceived to result from increased species performance, and species in good condition contribute a greater magnitude of services (Fridley 2001; Hooper 1998). However, communities include species with distinct functional traits that perform differently under variable environmental conditions (Petchey and Gaston 2002). Additionally, it is also important to understand how community structure influences the functional contributions of species in sub-optimal environments (Petchey et al. 2002). Climate change threatens to offset the synchrony of species' traits and the environmental landscape by pushing organisms beyond their biologically stable limits. These shifts influence not only species distributions, and ultimately local and regional species pools, but also the services they provide to ecosystems. Thus, there is a need to understand how species' performances change along environmental gradients. This is particularly important in aquatic systems, where shifts in habitat quality associated with environmental perturbations threaten the integrity of fish (Morgan et al. 2001) and macroinvertebrate (Strayer et al. 2004) communities. This study examines how species' traits influence ecosystem services under different thermal regimes and with varying community composition, using freshwater mussels as a model system.

Freshwater mussels (Bivalvia: Unionidae) are a guild of filter-feeding, sessile, burrowing bivalves that occur in speciose aggregations (mussel beds) that dominate the benthic biomass of many eastern North American lakes and streams (Strayer et al. 1981). Because of their large biomass and filtering abilities, they link benthic and pelagic compartments by removing particulate matter from the water column and transferring it to the sediment, in turn subsidizing benthic algae and invertebrates via nutrient mineralization and organic matter biodeposition (Christian et al. 2004; Spooner and Vaughn 2006). Freshwater mussel communities are currently in an unprecedented state of decline with over 70% of known North American species (>296 described) listed as threatened, endangered, or of special concern (Williams et al. 1993). Because mussels are thermo-conformers with limited mobility, they are particularly sensitive to alterations in flow and temperature.



To determine how differences in functional traits between freshwater mussel species contribute to differences in ecosystem function under diverse thermal regimes we quantified various measures of resource acquisition, resource assimilation, and resulting ecosystem services for a natural assemblage of mussels. We then extrapolated our results to actual mussel beds from the southern United States that vary in species composition to address how shifts in community composition coupled with changes in thermal regimes that may occur with climate change will influence ecological function in these rivers.

Materials and methods

We measured rates of resource acquisition, resource assimilation, and ecosystem services for eight mussel species at four different temperatures. Mussels were collected from the Little River in southeastern Oklahoma, United States. Over 35 mussel species are known from this river, but most are relatively rare (Vaughn and Taylor 1999). We chose species that: (1) were common and thus could be important to river ecosystem processes; and (2) encompassed the natural range of sizes, life histories and phylogenetic histories, and thus represent the range of mussel functional traits in the river. Additionally, these species are widely distributed throughout the Mississippi River drainage basin, and thus, represent communities that we expect to be highly impacted by climate change (anomalous temperature and drought events). We collected 40 individuals each of Actinonaias ligamentina (Lamarck, 1819) (244.9 mm mean shell length \pm 9.2), Amblema plicata (Say, 1817) (202.5 \pm 9.9), Megalonaias nervosa (Rafinesque, 1820) (406.2 \pm 30.8), Lampsilis cardium (Rafinesque, 1820) (139.7 \pm 8.4), Fusconaia flava (Rafinesque, 1820) (75.8 \pm 4.4), Truncilla truncata



(Rafinesque, 1820) (43.3 \pm 1.9), *Obliquaria reflexa* (Rafinesque, 1820) (45.4 \pm 2.5), and *Quadrula pustulosa* (Lea, 1831) (57.2 \pm 3.9). Biofilm was gently removed from mussel shells (Spooner and Vaughn 2006), and mussels were maintained in the laboratory at typical river temperature (15°C) prior to the experiment.

Although we initially suspected that differences may present themselves at warmer temperatures, we had no a priori directional prediction and therefore chose treatments (5, 15, 25, and 35°C) that represent the natural range and extremes of temperatures experienced by mussels in the south-central United States. Mussels were acclimated to experimental temperatures over a period of 2 weeks in separate 500-1 Frigid Units re-circulating streams. For the duration of acclimation, mussels were fed a mixed assemblage of cultured algae (green algae and diatoms) seeded from water collected in the Little River. Prior to each experimental run, mussels were held without food in separate holding tanks for 24 h to clear their guts. Experiments were performed on individual mussels in four, 1.8m³ environmental chambers which allowed precise control of water temperature. On each day over a period of 20 days, each chamber was randomly assigned a temperature, four randomly selected mussels individuals (without replacement), and a non-mussel control (water only) to account for confounding water chemistry associated with microbial activity. Over the course of the experiment, measurements were performed on ten individuals of each species and controls for each temperature.

For each mussel and control, the following was performed: individuals were placed in a glass beaker (500 ml for small mussels, 1,500 ml for large mussels) with a stir bar, fed an initial aliquot of cultured algae (89.7 mg C 1⁻¹), a 50ml water sample was collected for chlorophyll a analysis, and beakers were placed on stir plates in the environmental chambers. Mussels were allowed to filter feed for 1.5 h, after which beakers were removed from the chambers and feces and pseudofeces (particles rejected during feeding) collected with a pipette and filtered (glass fiber filter GF/F). We recorded water volume, then filtered the water (glass fiber filter GF/F) and froze the filter. Each mussel was gently washed and placed in a covered glass respirometer (500 ml for small mussels, 1,500 ml for large mussels) with a stir bar and filtered water. We collected water samples from each respirometer for nutrient analysis and measured O2 concentration with an Orion O2 meter. Respirometers were placed in environmental chambers, stirred for 1.5 h, then were removed, O2 was measured, two additional 10-ml water samples were collected, and water volume was recorded. We recorded the shell length and wet weight of each mussel and took a 20- to 40-mg mantle tissue sample for glycogen analysis (Berg et al. 1995). We then dried mussels and determined dry weight (tissue + shell).

Resource acquisition

We used mass-specific clearance rates (the volume of water from which a mussel has filtered all algal particles) as our measure of resource acquisition using the following equation (Horgan and Mills 1997).

$$CR = V \ln(\operatorname{conc}_{i}/\operatorname{conc}_{f})(M t)^{-1}$$

CR is clearance rate (volume of water filtered g^{-1} dry weight h^{-1}), V is water volume (l), $conc_i$ is initial algal concentration (mg chl a l⁻¹), $conc_f$ is final algal concentration (mg chl a l⁻¹), M is dry mass (g), and t is time (h). Chlorophyll a was extracted and quantified from frozen glass fiber filters using the acetone method (APHA 1996).

Resource assimilation

We used respiration rates (Q_{10}) and tissue glycogen concentration as measures of resource assimilation. Mass-specific O_2 consumption was calculated as the change in O_2 concentration over time corrected for respirometer volume and mussel dry mass. Our final O_2 concentrations were above 50% saturation for most trials, and we assumed that O_2 consumption rates were linear. All respiration measurements were corrected for O_2 changes associated with control treatments.

We compared the rates of net catabolic processes to anabolic processes to determine the overall condition of mussels relative to their thermal treatment. We used Q_{10} values of O_2 consumption as a surrogate index of rates of anabolism, and Q_{10} values of NH₃ excretion as a surrogate index of rates of catabolism. Q_{10} values quantify the relative change in reaction rate between two temperatures differing by 10° C. Since different individuals were used for each treatment, it was not possible to calculate Q_{10} values on the same individuals, therefore, mean O_2 and NH₃ excretion values for each treatment for each species were used to calculate Q_{10} rates. Net Q_{10} rates were calculated as the deviation in assimilation and catabolism rates. Mantle tissue glycogen concentration was quantified using the phenol-sulfate method (Naimo et al. 1998).

Ecosystem services

We used NH₃, P, molar N:P excretion and biodeposition rates as measures of ecosystem services. Nutrient samples were analyzed spectrophotometrically according to standard methods using the phenate method for NH₃, and the ascorbic acid method with persulfate digestion for P (APHA 1996). Molar N:P was calculated as the ratio of NH₃ (assuming minimal urea production) to P excreted. Biodeposition rates were determined as the ash-free dry



weight of feces and pseudofeces (APHA 1996). All massspecific excretion and biodeposition rates were corrected for background nutrients or organic matter evolved in control treatments over the duration of the experiment.

Extrapolation of results to natural mussel beds

We extrapolated our data to nine mussel beds in three rivers (Kiamichi River, Little River and Ouachita River) in the Ouachita Uplands biogeographic province of southeastern Oklahoma and western Arkansas. We chose these rivers because they are relatively undisturbed, are very well known to us through previous work and contain diverse, healthy mussel assemblages (Vaughn and Spooner 2006). For each bed, we measured mussel densities in 15 randomly placed 0.25-m² excavated quadrats (Vaughn et al. 1997). We recorded the shell length of all sampled individuals and returned them alive to the mussel bed. We determined the areal extent of mussel beds and multiplied this by mussel density to estimate the number of mussels in each bed. Species-specific length-dry weight regressions were used to estimate mussel biomass.

In general, most communities are log-normally distributed with a few abundant species followed by many rarer species. In our case, our eight experimental species always represented the most common species in the community. These species accounted for over 96% of the total mussel biomass in seven of the beds and 85-76% respectively in the remaining two. The residual biomass of these beds (<4, 15, and 24%) is broadly distributed among a handful of individuals representing up to eight additional species. Since we were interested in the effect of species with known traits under different environmental conditions, we assumed the impacts of non-experimental species were negligible and excluded them from the model. We recognize, however, the possibility that these excluded species could have disproportionate effects on ecosystem services, but given their low relative biomass, we believe this is unlikely.

Mussel bed excretion estimates were calculated by multiplying species-specific excretion rates (mg P l⁻¹ h⁻¹ g⁻¹ dry weight, mg NH₃ l⁻¹ h⁻¹ g⁻¹ dry weight) by their respective site biomass (g dry weight). P and N contributions were then summed for each species and converted to molar N:P ratios. Water column turnover rates were estimated by multiplying water clearance rates (l h⁻¹ g⁻¹ dry weight) for each species by their respective site biomass (g dry weight) over the duration of 24 h. Daily clearance rates were then summed for each species and divided by the total volume of water passing over the mussel bed over the duration of 24 h. We estimated water volume by multiplying stream flow by the areal extent of the mussel bed. We conservatively estimated stream flow

to be $0.05~{\rm m~s^{-1}}$ which is well within the range of flows experienced by mussels in the summer (0.01–0.43 m s⁻¹; D. E. Spooner, unpublished data). We present the clearance extrapolation as the number of times the water column has been processed by the mussel bed over the duration of 24 h.

Data analyses

We used ANOVA with Sidak post hoc procedures to compare effects of independent variables—species, temperature, and species × temperature on dependent variables—acquisition (clearance rate), assimilation (O₂ consumption and glycogen concentration), and ecosystem services (biodeposition rate, NH₃ and P excretion rates). Dependent variables were log transformed to meet assumptions of variance homogeneity. We used linear regression to determine the relative influence of species composition on mussel bed nutrient dynamics and water column turnover. All statistical analyses were performed using SPSS software (SPSS 2006).

Results

Resource acquisition

Mass-specific clearance rates increased with temperature (Fig. 1a). Highest rates were at 35°C for all species except *A. ligamentina*, *L. cardium* and *T. truncata*, which had greatest clearance rates at 25°C and declined at 35°C [Fig. 1a; Temperature, $F_{(3,268)} = 75.936$, P < 0.001; Species × Temperature, $F_{(21,268)} = 4.151$, P < 0.001]. Differences between species were largely due to higher mass-specific clearance rates in smaller-bodied mussel species [Species, $F_{(7,268)} = 9.219$, P < 0.001].

Resource assimilation

Mass-specific O_2 consumption rates increased with temperature and were highest at 35°C for all species except *A. ligamentina*, *L. cardium*, and *T. truncata*. These species had highest mass-specific O_2 consumption at 25°C and declined at 35°C, suggesting that thermal stress may cause these species to become partially anaerobic [Fig. 1b; Species, $F_{(7,268)} = 17.171$, P < 0.001; Temperature, $F_{(3,268)} = 51.909$, P < 0.001; Species × Temperature, $F_{(21,268)} = 3.781$, P < 0.001].

Anabolism rates (Q_{10} O_2) exceeded catabolism rates (Q_{10} NH₃) for *A. plicata*, *F. flava*, *M. nervosa*, and *O. reflexa*, indicating that investment into growth or maintenance may still be occurring at 35°C (Fig. 2). However, rates of anabolism were considerably lower than catabolism rates for



Fig. 1 Mean (+1 SD) a resource acquisition measured as clearance rate and b resource assimilation measured as O2 consumption for eight mussel species at four experimental temperatures (5, 15, 25, 35°C). Filled bars represent thermally sensitive species (Actinonaias ligamentina, Lampsilis cardium, Quadrula pustulosa, Truncilla truncata) and hatched bars represent thermally tolerant species (Amblema plicata, Fusconaia flava, Megalonaias nervosa, Obliquaria reflexa)

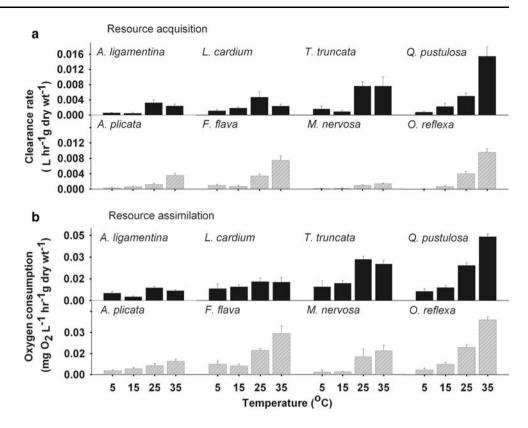
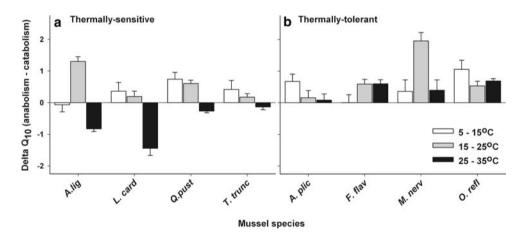


Fig. 2 Deviation in mean (+1 SD rates (Q_{10}) of anabolism and catabolism for a thermally sensitive and b thermally tolerant mussel species. White bars represent differences in rates between 5 and 15°C, gray bars differences in rates between 15 and 25°C, and black bars differences in rates between 25 and 35°C



A. ligamentina, L. cardium, T. truncata, and Q. pustulosa, indicating that protein breakdown and/or glycogen catabolism may be occurring, resulting in a decline in condition (Fig. 2).

Mantle glycogen concentrations were highly variable and differed significantly between species $[F_{(7,274)}=9.711, P<0.001]$. Temperature alone did not have a significant influence on glycogen concentration $[F_{(3,274)}=0.777, P>0.05]$. This may indicate that a longer time period or higher magnitude of stress is required before glycogen is mobilized. However, there was a significant interaction between temperature and species with both *A. ligamentina* and *L. cardium*, with lowest glycogen concentrations at

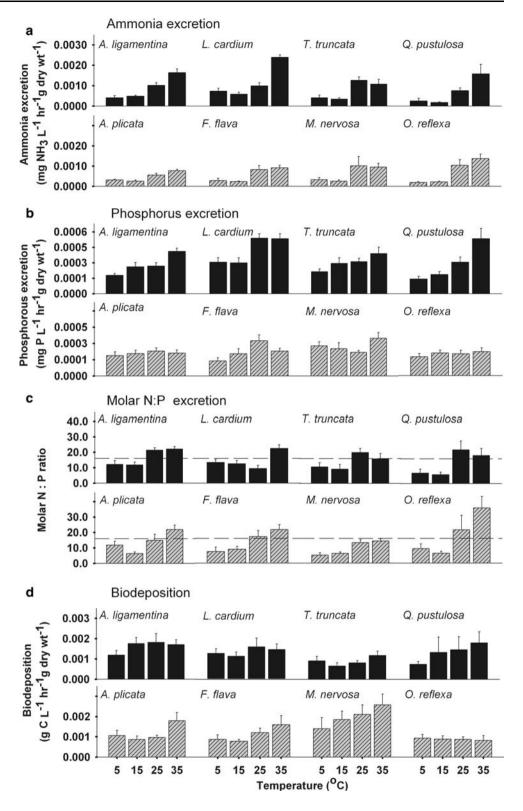
35°C [$F_{(15,274)} = 2.486$, P = 0.003; Electronic supplementary material 1 (ESM1)], which indicates that these two species may use carbohydrate catabolism as an energetic supplement.

Ecosystem services

NH₃ production increased steadily with temperature for all species and was highest at 35°C, with the exception of *T. truncata* and *M. nervosa*, for which it tapered off [Fig. 3; Species, $F_{(7,268)} = 5.949$, P < 0.001; Temperature, $F_{(3,268)} = 61.432$, P < 0.001; Species × Temperature, $F_{(21,268)} = 2.021$, P = 0.006; ESM1]. Despite having



Fig. 3 Effect of acclimation temperature on mean (+1 SD) a NH₃ excretion rate, b P excretion rate, c molar N:P excretion rate (hashed line represents Redfield ratio), and d biodeposition rate for eight mussel species across the four experimental temperatures. Filled bars represent thermally sensitive species and hatched bars represent thermally tolerant species



larger body sizes, A. ligamentina and L. cardium, along with Q. pustulosa had highest mass-specific NH₃ excretion rates at 35°C relative to other species (Fig. 3). P excretion also increased with temperature, with highest rates at 35°C for A. ligamentina, L. cardium, T. truncata, and M. nervosa

[Fig. 3; Species, $F_{(7,268)} = 3.533$, P = 0.007; Temperature, $F_{(3,268)} = 4.111$, P < 0.001; Species × Temperature, $F_{(21,268)} = 1.073$, P > 0.05). F. flava had highest excretion rates at 25°C, while A. plicata and O. reflexa had negligible differences in excretion rates (ESM1).



Temperature and species-specific excretion rates led to considerable variability in N:P excretion rates [Fig. 3; Species: $F_{(7.268)} = 6.166$, P < 0.001; Temperature: $F_{(3.268)} = 20.754$, P < 0.001; Species × Temperature: $F_{(21.268)} = 1.476$, P = 0.006). At cooler temperatures (5–15°C), molar N:P ratios were similar for all species varying from 6 to 16. At 25°C, N:P excretion rates increased with the exception of L. cardium which decreased (Fig. 3; ESM1). Biodeposition rates were also highly variable and differed between species $[F_{(7.268)} = 11.662$, P < 0.001] and temperature $[F_{(3.268)} = 8.700$, P < 0.001] without any significant interaction between the two $[F_{(21.268)} = 0.000$, P > 0.05; Fig. 3].

Extrapolation

N:P excretion rates for whole mussel beds increased as a function of the biomass of one species, *A. ligamentina*, in the mussel bed at 15°C [$F_{(1,8)} = 7.294$, $R^2 = 0.510$, P = 0.031], 25°C [$F_{(1,8)} = 7.369$, $R^2 = 0.513$, P = 0.030], and 35°C [$F_{(1,8)} = 5.315$, $R^2 = 0.432$, P = 0.055; Fig. 4]. Relative biomass of *A. plicata* had no significant effect on overall N:P excretion at 15°C [$F_{(1,8)} = 3.711$, $R^2 = 0.346$, P = 0.095], 25°C [$F_{(1,8)} = 3.840$, $R^2 = 0.354$, P = 0.091], or 35°C [$F_{(1,8)} = 3.442$, $R^2 = 0.330$, P = 0.106]. Mussel bed N:P excretion rates also increased as a function of overall community biomass at 15°C [$F_{(1,8)} = 6.274$, $R^2 = 0.473$, P = 0.041], 25°C [$F_{(1,8)} = 12.408$, $R^2 = 0.693$, P = 0.010], or 35°C [$F_{(1,8)} = 7.294$, $R^2 = 0.510$, P = 0.031; Fig. 4].

Mussel bed water column clearance rates decreased as a function of *A. ligamentina* relative biomass in the mussel bed at 15°C [$F_{(1,8)} = 6.023$, $R^2 = 0.462$, P = 0.044], 25°C [$F_{(1,8)} = 7.380$, $R^2 = 0.513$, P = 0.030], and 35°C [$F_{(1,8)} = 2.758$, $R^2 = 0.283$, P = 0.141; Fig. 4]. Although not statistically significant, increased relative biomass of *A. plicata* in the bed increased water column clearance rates

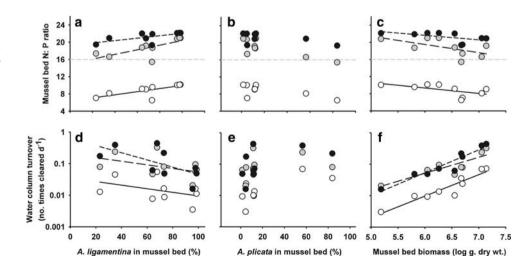
at 15°C [$F_{(1,8)} = 0.250$, $R^2 = 0.001$, P = 0.626], 25°C [$F_{(1,8)} = 0.008$, $R^2 = 0.001$, P = 0.930], or 35°C [$F_{(1,8)} = 0.149$, $R^2 = 0.021$, P = 0.711]. Mussel bed water column turnover rates increased as a function of total biomass at all temperatures 15°C [$F_{(1,8)} = 17.621$, $R^2 = 0.716$, P = 0.004], 25°C [$F_{(1,8)} = 11.957$, $R^2 = 0.631$, P = 0.011], and 35°C [$F_{(1,8)} = 15.519$, $R^2 = 0.689$, P = 0.006; Fig. 4].

Discussion

Freshwater mussels are ectothermic filter feeders that naturally occur as dense, highly speciose assemblages. Their reliance on host fish for their larval stages, and trophic subsidies via benthic-pelagic coupling, make them important in stream ecosystems and a good model of overall stream ecosystem health. Our results demonstrate that mussel species co-occurring within the same communities (beds) have distinct physiological responses to stress that result in divergent contributions to ecosystem processes under varying environmental conditions. We found that co-occurring mussel species had different filtration, biodeposition, and nutrient excretion rates under different levels of thermal stress, and that these differences in ecosystem services were the direct result of different functional (i.e., physiological) traits. These trait-based responses indicate possible habitat limitations for mussel species as well as the potential magnitude and type of services they provide to the ecosystem (Table 1).

In addition, we detected at least two distinct thermal guilds. In our experiments, four species (*A. plicata*, *F. flava*, *M. nervosa*, and *O. reflexa*) were "thermally tolerant"; these species had their highest clearance and O₂ consumption rates at 35°C and were still assimilating energy at this temperature (anabolism > catabolism; Fig. 2). In contrast, the other four species (*A. ligamentina*, *L. cardium*, *T. truncata*, and *Q. pustulosa*) were "thermally

Fig. 4 Extrapolation of a-c nutrient excretion (mussel bed N:P ratio) and **d-f** clearance rate data (water column turnover) to mussel beds based on the percent of Actinonaias ligamentina, Amblema plicata and the total mussel bed biomass (log g dry wt). The hatched line represents the Redfield ratio. Each point represents a mussel bed experiencing a different temperature regime (open circle = 15°C, gray filled circle = 25°C, and dark filled $circle = 35^{\circ}C$)





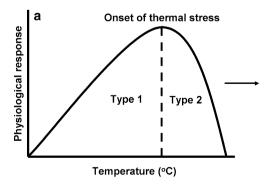
Species	Acquisition Clearance rate	Assimilation		Rendered ecological services				Functional
		O ₂ consumption	Q ₁₀ (25– 35°C)	Biodeposition	NH ₃ excretion	P excretion	Molar N:P	group
Actinonaias ligamentina	_	_	A < C	_	+	+	+	2a
Lampsilis cardium	_	=/-	A < C	_	+	+	+	2a
Quadrula pustulosa	+	+	A < C	+	+	+	_	2b
Truncilla truncata	=/-	_	A < C	+	_	+	_	2c
Amblema plicata	+	+	A > C	+	+	_	+	1
Fusconaia flava	+	+	A > C	+	+	=	+	1
Megalonaias nervosa	+	+	A > C	+	+	+	=	1
Obliauaria reflexa	+	+	A > C	+	+	=	+	1

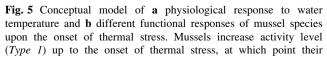
Table 1 Species-specific functional responses to experimental temperatures (25–35°C). Q_{IO} Respiration rates, A < C anabolism < catabolism, A > C anabolism > catabolism

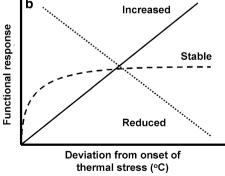
sensitive"; these species decreased their clearance and O₂ consumption rates at 35°C and depleted energetic stories via anaerobic mechanisms (anabolism < catabolism; Table 1). These results are consistent with work performed by Baker and Hornbach 2001, who found seasonal differences in biochemical composition between *A. ligamentina* and *A. plicata* in the St Croix River, Minnesota. All species used in our experiments (and indeed the entire 297 species in the family Unionidae) are considered to belong to the same "functional group" of filter-feeding bivalves (Vaughn and Hakenkamp 2001). Our results illustrate that although all these species are considered "filter feeders", their optimal performance differs along a thermal continuum creating functional groups nested within the broader "filter feeder" guild.

Ectotherms are expected to increase performance with increasing temperature, and the thermally tolerant guild did this. With increasing temperature, *A. plicata*, *M. nervosa*, *F. flava*, and *O. reflexa* increased their clearance, biodeposition, and nutrient excretion rates, and had a greater impact on the surrounding ecosystem by increasing the rate

and magnitude of energy and nutrient transfer from the water column to the sediment (Fig. 5; Table 1). In contrast, species in the thermally sensitive guild varied in their response to warmer temperatures and contributions to ecosystem services. A. ligamentina and L. cardium experienced thermal stress somewhere between 25 and 35°C as demonstrated by decreased assimilation rates. Their decreased filtration and biodeposition rates subsequently resulted in reduced material transfer from the water column to the sediment. To compensate for reduced energy, these mussels catabolized biochemical reserves. This degradation of biomolecules affected the quantity (more NH₃) and quality (higher N:P ratio) of excreted nutrients. Such stressmediated differences in nutrient excretion could have stoichiometric implications for the composition of benthic periphyton and macroinvertebrate communities at higher trophic levels. T. truncata decreased both clearance and biodeposition rates to a lesser extent than A. ligamentina or L. cardium, and may represent an intermediate functional type between the thermally sensitive and thermally tolerant species. Q. pustulosa had its highest clearance,







functional contribution depends upon their physiological response (*Type 2*). These functional responses can result in: increased (*straight line*), stable (*dashed line*), and reduced (*dotted line*) benthic–pelagic coupling



biodeposition, and nutrient excretion rates at 35°C, but assimilation was low, resulting in higher biodeposition rates and greater benthic-pelagic coupling.

We integrated our lab-derived physiology information with field-collected community data to evaluate the importance of thermal regime, mussel community composition, and mussel functional traits on services provided to stream ecosystems. Stream temperatures in the southcentral United States are highly variable, with summer extremes as high as 40°C during periods of extended drought (personal observation). Our extrapolation indicates that temperature significantly influences the N:P ratio of nutrients excreted by mussel communities with highest N:P ratios at 35°C and lowest at 15°C (Fig. 4). Species composition also influenced the quality of nutrients excreted by mussel communities. Thermally sensitive species excrete higher rates of NH₃ than tolerant species, and therefore contribute higher community N:P ratios. Conversely, mussel beds with greater relative abundance of thermally tolerant species excrete at lower N:P ratios (Fig. 4). McIntyre et al. (2007) compared random versus non-random extirpations in Lake African cichlids and found significant differences in community excretion rates associated with shifts in community structure. Our results suggest that losses of thermally sensitive mussel species will have similar effects on mussel community excretion. We realize that environmental variation under current climate scenarios is more dynamic; however, the point of our extrapolation is to demonstrate that the expressed traits within communities under these scenarios can have divergent (nutrient dynamics) and compensatory (benthicpelagic coupling) effects on ecosystem function.

Interactive effects of temperature and nutrient regime have both stoichiometric and trophic implications in benthic foodwebs (Cross et al. 2006; Gafner and Robinson 2007). In our system, the magnitude of temperature and species composition influences on community nutrient excretion should be governed by local nutrient limitation. For example, mussel communities excreting above Redfield ratios (>16:1) should benefit periphyton with high N demand, while communities excreting below Redfield (<16:1) should benefit periphyton with high P demands (Hall et al. 2005). In a field experiment in the Kiamichi River, Oklahoma, with the same suite of species used in this study, Vaughn et al. (2007) found that A. ligamentina had strong effects on periphyton and macroinvertebrate assemblages in summer when it excreted high levels of NH₃ in this N-limited system (Spooner and Vaughn 2006; Vaughn et al. 2007) but no significant effects in fall when NH₃ excretion rates were reduced.

Shifts in temperature regimes and species dominance also influenced the nature of benthic-pelagic coupling (Fig. 5). Water column clearance rate extrapolations demonstrated that benthic-pelagic coupling declined with increased dominance of thermally sensitive species (*A. ligamentina*) but increased with greater dominance of thermally tolerant species (*A. plicata*). In general, mussel beds have lower clearance rates at 15°C, resulting in decreased benthic-pelagic coupling. However, unlike nutrient excretion, mussel beds have equal water column turnover rates at 25 and 35°C, resulting in similar benthic-pelagic coupling across temperatures.

Our results suggest that at elevated temperatures, mussel communities can have divergent effects on ecosystems for some ecosystem services (nutrient excretion) and compensatory effects for other services (benthic-pelagic coupling), which is highly relevant to conservation and current biodiversity ecosystem function theory. The ecological redundancy hypothesis posits that communities that contain ecologically similar species effectively behave as an insurance policy, maintaining ecosystem function in light of species decline. The mechanism of this hypothesis, density/biomass compensation, proposes that reductions of one species will be offset by increases of functionally similar species, such that the magnitude of ecosystem services is maintained (McGrady-Steed and Morin 2000; Yachi and Loreau 1999). This concept is likely not applicable to long-lived (5-100 years), slow-growing and latematuring organisms ($\sim 4-5$ years) such as unionid mussels (McMahon and Bogan 2001). Rather, our water column clearance extrapolation suggests that unionids, and perhaps other organisms with similar life history traits, may use physiological compensation (shifts in species activity level) to account for species losses and/or declines in order to maintain ecosystem services. However, like density compensation, physiological compensation is highly dependent on the pool of species traits within a community and the nature of environmental heterogeneity.

The magnitude, periodicity, and duration of droughts are increasing in the southern Unites States and mean summer temperatures are predicted to increase by as much as 4°C over the next 50 years (IPCC 2001; Mulholland et al. 1997). Many mussel species are already experiencing temperatures in the upper end of their thermal tolerance zone in this region, thus these increased temperatures (and associated decreased precipitation) will likely profoundly influence mussel community structure and the resulting ecosystem services in rivers in this region. For example, we detected significant effects of temperature on the physiology and ecological services provided by mussels at 35°C, and we observed mortality of three of the thermally sensitive species at 37–38°C, indicating that these temperatures are their upper limits for survival and reproduction. We have already observed changes in mussel community structure that are linked to stream warming. Monitoring data for ten sites in the Kiamichi River show



that overall mussel abundance and species richness have declined over the past 17 years as water temperatures have increased, and that mussel beds once dominated by thermally sensitive species are now dominated by thermally tolerant species (H. S. Galbraith et al., unpublished data). Our results indicate that these changes in community composition will lead to changes in ecosystem function.

Studies linking species traits to biodiversity and ecosystem function have typically been performed in systems where there is significant variation in modes of resource acquisition. Our study demonstrates that physiological trait differences within a functional feeding group can lead to differences in community composition and ecosystem services provided. In addition, we show that both positive and negative physiological performance can have positive effects on the surrounding ecosystem. As species are increasingly threatened by climate change, greater emphasis should be placed on understanding the contribution of physiological stress to the integrity and functioning of ecosystems.

Acknowledgements We thank Heather Galbraith for laboratory and field help and stimulating discussions, M. Christopher Barnhart, K. David Hambright, William J. Matthews, and Robert W. Nairn for advice and manuscript comments, Daniel Hornbach and an anonymous reviewer for helpful comments on the manuscript, and William Matthews and Wendal Porter for use of environmental chambers. This project was funded by the National Science Foundation (DEB-0211010, DEB-0608247) and the Oklahoma Department of Wildlife Conservation (SWG T-10), and is submitted in partial fulfillment of the degree requirements for Doctor of Philosophy, Department of Zoology, University of Oklahoma, and is a contribution to the program of the Oklahoma Biological Survey.

References

- Ackerly DD (2003) Community assembly, niche conservatism, and adaptive evolution in changing environments. Int J Plant Sci 164:165–184
- APHA (1996) Standard methods for the examination of water and wastewater, 18 edn. American Public Health Association, American Water Works Association and Water Environment Federation, Washington
- Baker SM, Hornbach DJ (2001) Seasonal metabolism and biochemcial composition of two unionid mussels, *Actinonaias ligamentina* and *Amblema plicata*. J Mollusc Stud 67:407–416
- Berg DJ, Haag WR, Guttman SI, Sickel JB (1995) Mantle biopsy: a technique for nondestructive tissue-sampling of freshwater mussels. J North Am Benthol Soc 14:577–581
- Bond EM, Chase JM (2002) Biodiversity and ecosystem functioning at local and regional spatial scales. Ecol Lett 5:467–470
- Cardinale BJ, Palmer AR, Ives AR, Brooks SS (2005) Diversity—productivity relationships in streams vary as a function of the natural disturbance regime. Ecology 86:716–726
- Christian AD, Smith BN, Berg DJ, Smoot JC, Findley RH (2004)
 Trophic position and potential food sources of 2 species of unionid bivalves (Mollusca: Unionidae) in 2 small Ohio streams.

 J North Am Benthol Soc 23:161–113

- Cottenie (2005) Integrating environmental and spatial processes in ecological community dynamics. Ecol Lett 8:1175–1182
- Covich AP, et al. (1997) Potential effects of climate change on aquatic ecosystems of the Great Plains of North America. Hydrol Processes 11:993–1021
- Cross WF, Benstead JP, Frost PC, Thomas SA (2006) Ecological stoichiometry in freshwater benthic systems: recent progress and perspectives (vol 50, pg 1895, 2005). Freshwater Biol 51:986–987
- Fridley JD (2001) The influence of species diversity on ecosystem productivity: how, where, and why? Oikos 93:514–526
- Gafner K, Robinson CT (2007) Nutrient enrichment influences the responses of stream macroinvertebrates to disturbance. J North Am Benthol Soc 26:92–102
- Hall SR, Smith VH, Lytle DA, Leibold MA (2005) Constraints on primary producer N: P stoichiometry along N: P supply ratio gradients. Ecology 86:1894–1904
- Hooper DU (1998) The role of complementarity and competition in ecosystem responses to variation in plant diversity. Ecology 79:704–719
- Horgan MJ, Mills EL (1997) Clearance rates and filtering activity of zebra mussel (*Dreissena polymorpha*): implications for freshwater lakes. Can J Fish Aquat Sci 54:249–255
- IPCC (2001) Climate change 2001, synthesis report. A contribution of Working Groups I, II, and III to the third assessment report of the Intergovernmental Panel on Climate Change, Cambridge, UK
- Loreau M, Hector A (2001) Partitioning selection and complementarity in biodiversity experiments. Nature 412:72–76
- Matthews WJ, Zimmerman EG (1990) Potential effects of global warming on native fishes of the Southern Great-Plains and the Southwest. Fisheries 15:26–32
- Matthews WJ, Vaughn CC, Gido KB, Marsh-Matthews E (2005) Southern Plains Rivers. In: Benke A, Cushing CE (eds) Rivers of North America. Elsevier, Amsterdam, pp 283–325
- McGrady-Steed J, Morin PJ (2000) Biodiversity, density compensation, and the dynamics of populations and functional groups. Ecology 81:361–373
- McIntyre PB, Jones LE, Flecker AS, Vanni MJ (2007) Fish extinctions alter nutrient recycling in tropical freshwaters. Proc Natl Acad Sci USA 104:4461–4466
- McMahon RF, Bogan AE (2001) Mollusca: Bivalvia. In: Thorp JH, Covich AP (eds) Ecology and classification of North American freshwater invertebrates. Academic, New York
- Morgan IJ, McDonald DG, Wood CM (2001) The cost of living for freshwater fish in a warmer, more polluted world. Glob Chang Biol 7:345–355
- Mulholland PJ et al (1997) Effects of climate change on freshwater ecosystems of the south-eastern United States and the Gulf of Mexico. Hydrol Processes 11:949–970
- Naeem S, Thompson LJ, Lawler SP, Lawton JH, Woodfin RM (1994) Declining biodiversity can alter the performance of ecosystems. Nature 368:734–737
- Naimo TJ, Damschen ED, Rada RG, Monroe EM (1998) Nonlethal evaluation of the physiological health of unionid mussels: methods for biopsy and glycogen analysis. J North Am Benthol Soc 17:121–128
- Petchey O, Gaston KJ (2002) Functional diversity (FD), species richness and community composition. Ecol Lett 5:402–411
- Petchey O, Casey T, Jiang L, McPhearson PT, Price J (2002) Species richness, environmental fluctuations, and temporal change in total community biomass. Oikos 99:231–240
- Portner HO (2002) Physiological basis of temperature-dependent biogeography: trade-offs in muscle design and performance in polar ectotherms. J Exp Biol 205:2217–2230
- Spooner DE, Vaughn CC (2006) Context-dependent effects of freshwater mussels on stream benthic communities. Freshwater Biol 51:1016–1021



- Strayer DL, Cole JJ, Likens GE, Buso DC (1981) Biomass and annual production of the freshwater mussel *Elliptio complanata* in an oligotrophic lake. Freshwater Biol 11:435–440
- Strayer DL et al (2004) Changing perspectives on pearly mussels, North America's most imperiled animals. Bioscience 54:429–439
- Tilman D (1986) A consumer-resource approach to community structure. Am Zool 26:5–22
- Vaughn CC, Hakenkamp CC (2001) The functional role of burrowing bivalves in freshwater ecosystems. Freshwater Biol 46:1431– 1446
- Vaughn CC, Spooner DE (2006) Unionid mussels influence macroinvertebrate assemblage structure in streams. J North Am Benthol Soc 25:691–700
- Vaughn CC, Taylor CM (1999) Impoundments and the decline of freshwater mussels: a case study of an extinction gradient. Conserv Biol 13:912–920
- Vaughn CC, Taylor CM, Eberhard KJ (1997) A comparison of the effectiveness of timed searches vs. quadrat sampling in mussel

- surveys. In: Cummings KS, Buchanan AC, Koch LM (eds) Conservation and management of freshwater mussels. II. Initiatives for the future. Proceedings of a UMRCC Symposium, 16–18 October 1995, St. Louis, Missouri. Upper Mississippi River Conservation Committee, Rock Island, pp 157–162
- Vaughn CC, Spooner DE, Galbraith HS (2007) Context-dependent species identity effects within a functional group of filter-feeding bivalves. Ecology 88:1622–1634
- Wardle DA, Peltzer DA (2003) Interspecific interactions and biomass allocation among grassland plant species. Oikos 100:497–506
- Williams JD, Warren ML, Harris HL, Neves RJ (1993) Conservation status of the freshwater mussels of the United States and Canada. Fisheries 18:6–22
- Yachi S, Loreau M (1999) Biodiversity and ecosystem productivity in a fluctuating environment: the insurance hypothesis. Proc Natl Acad Sci USA 96:1463–1468

